COVID 19

SITUATION REPORT 2020 Issue No. 6



APRIL 23

EASTERN AFRICA STANDBY FORCE Authored by: EASF Situation Room



SUMMARY AND ANALYSIS

The EASF region has reported 383 more corona virus (COVID-19) cases as compared to the last report indicating a decrease of 57.2% in the rate of infection. So far, a total of **2,079** have been reported in the region, which makes up 7.8% of the 26,686 total continents infections.

The most affected countries in the EASF Region are Djibouti with 974 total cases, Kenya (303), and Somalia (286). The Union of Comoros has yet to record any cases of infection and Seychelles has recorded no new cases of Corona virus since the last report.

The region has so far recorded an increase of 2 deaths since the last report bringing the total to 41 COVID-19 related deaths with Kenya reporting the highest number of deaths at 14, Sudan 13 and Somalia 8. This represents 2% mortality rate of the total reported cases. The mortality rate remains low within the Member States.

The trend of recoveries in the region continues to be very positive at 444 recoveries. Djibouti has recorded the highest at 183, Rwanda (84) and Kenya (83). This represents 21.4% recovery rate of all total infected people.

Regional Trends

Table 1: Infection Cases per EASF Member State

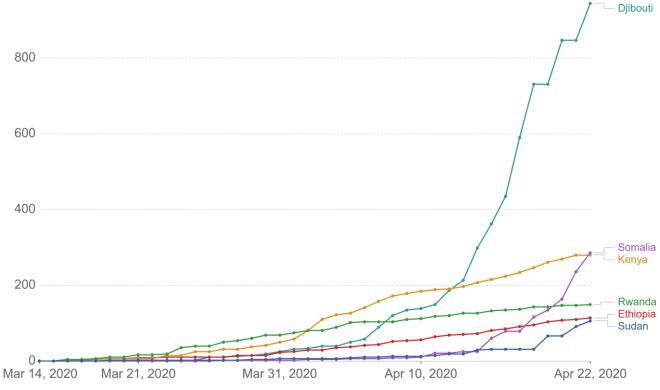
Country	Cases	New Cases	%incr.	Recoveries	Deaths
Burundi	11	6	83.3%	4	1
Comoros	0	0	0%	0	0
Djibouti	974	130	15.4%	183	2
Ethiopia	116	8	7.4%	21	3
Kenya	303	33	12.2%	83	14
Rwanda	153	6	4.1%	84	0
Seychelles	11	0	0%	5	0
Somalia	286	122	74.4%	4	8
Sudan	162	70	76.1%	14	13
Uganda	63	8	14.6%	46	0
TOTAL	2079	383	22.6%	444	41

Trend line 1: Category 1 - Countries with more than 100 cases

Total confirmed COVID-19 cases



The number of confirmed cases is lower than the number of total cases. The main reason for this is limited testing.

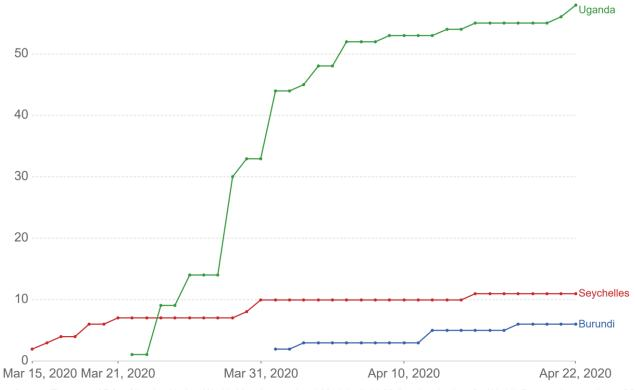


Trend line 2: Category 2 - Countries with less than 100 cases

Total confirmed COVID-19 cases



The number of confirmed cases is lower than the number of total cases. The main reason for this is limited testing.



Global Trends

The coronavirus COVID-19 is affecting 210 countries and territories around the world and 2 international conveyances. There global trends indicate that there are currently **2,648,317** confirmed cases, **724,242** recoveries and **1846,14** deaths from the COVID-19 Pandemic.

The top five countries that have recorded the highest number of cases globally include the United States with 849,092 cases, Spain (208,389), Italy (187,327), France (159,877) and Germany (150,729). The highest recovery rate has been reported in Germany with 103,300 cases, Spain (85,915), USA (84,050), China (77,207) and Iran (63,113). The countries that have recorded the highest death rates are USA (47,681), Italy (25,085), Spain (21,717), France (21,340) and UK (18,100).

Table 2: A breakdown of the Global Infection of COVID- 19

Description	Cases	%age incr. from 20/04
Currently Infected	2,648,317	10%
Mild Condition	1,681,259	7.6%
Serious or Critical	58,202	7.4%
Recovered/Discharged	724,242	15.8%
Deaths	184,614	11.8%

Figure 1: Africa's Map of total confirmed COVID-19 cases

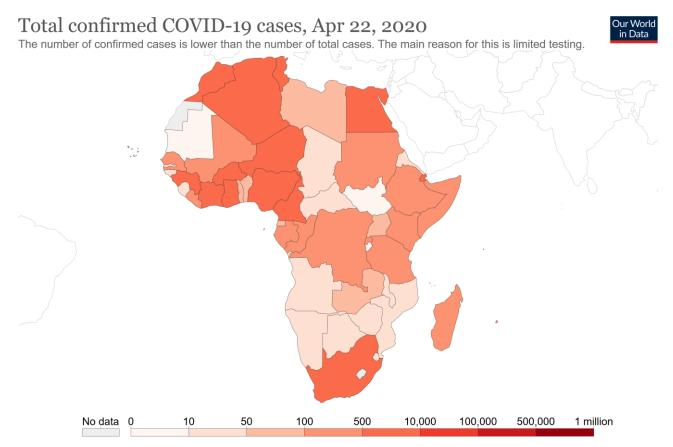


Figure 2: Global Map of total confirmed COVID-19 cases

Total confirmed COVID-19 cases per million people, Apr 22, 2020 The number of confirmed cases is lower than the number of total cases. The main reason for this is limited testing.



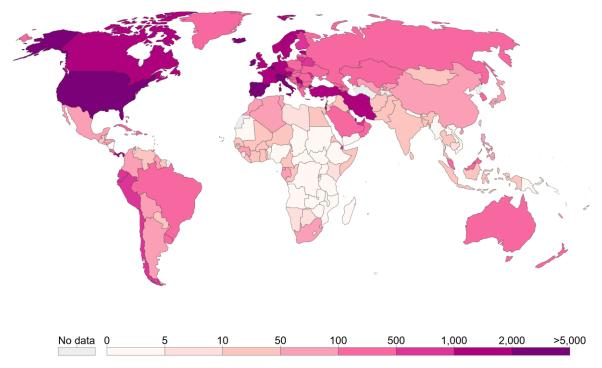


Figure 3: Global Map of the daily new confirmed COVID-19 cases

Daily confirmed COVID-19 cases per million people, Apr 22, 2020 The number of confirmed cases is lower than the number of total cases. The main reason for this is limited testing.



