COVID 19 SITUATION REPORT 2020 Issue No. 26



JULY 2

EASTERN AFRICA STANDBY FORCE Authored by: EASF Situation Room



SUMMARY AND ANALYSIS

The rate of infection of coronavirus (COVID-19) in the EASF region has increased in the last three days' countries reporting **1,082** more cases. So far, a total of **32,148** cases have been recorded which indicates a 3.4% increase in infections since the last report. EASF region makes up 7.6% of the **422,038** total continents infections.

The most affected countries in the EASF Region are Sudan with 9,573 total cases, Kenya (6,673) and Ethiopia (5,846). The Republic of Seychelles has no case of corona virus infection.

The region has so far recorded 1,005 COVID-19 related deaths with Sudan reporting the highest number of deaths at 602, Kenya (149) cases and Ethiopia (103) cases each. This represents 3.1% mortality rate of the total reported cases.

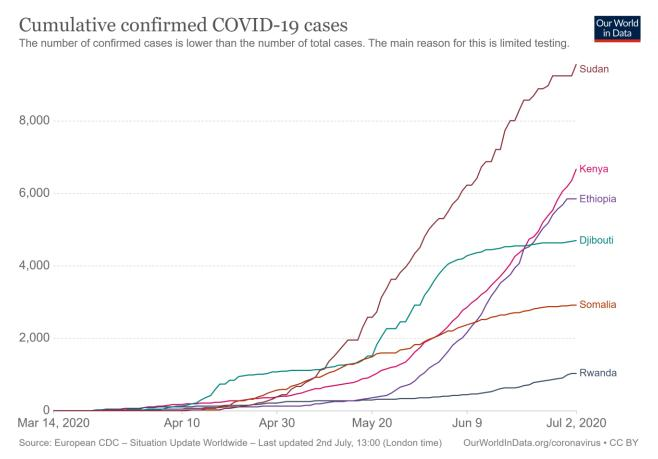
The trend of recoveries in the region continues rise positively sharply with 16,260 recoveries. Sudan has recorded the highest at 4,550, Djibouti (4,606) and Ethiopia (2,430). This represents 50.6% recovery rate of the total infected people.

Regional Trends

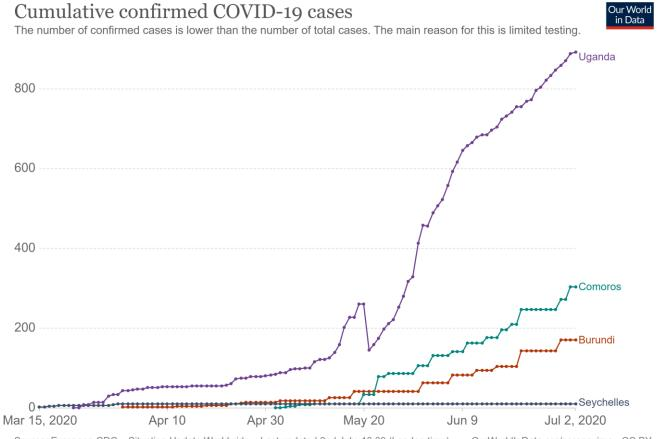
Country	Cases	New Cases	%incr.	Recoveries	Deaths
Burundi	170	0	0%	115	1
Comoros	303	31	11.4%	200	7
Djibouti	4,704	48	1%	4,550	50
Ethiopia	5,846	0	0%	2,430	103
Kenya	6,673	483	7.8%	2,089	149
Rwanda	1,042	142	15.8%	480	3
Seychelles	11	0	0%	11	0
Somalia	2,924	30	1%	932	90
Sudan	9,573	316	3.4%	4,606	602
Uganda	902	32	3.7%	847	0
TOTAL	32,148	1,082	3.4%	16,260	1,005

Table 1: Infection Cases per EASF Member State

Trend line 1: Category 1 - Countries with more than 1000 cases



Trend line 2: Category 2 - Countries with less than 1000 cases



Source: European CDC – Situation Update Worldwide – Last updated 2nd July, 13:00 (London time) OurWorldInData.org/coronavirus • CC BY

Global Trends

The coronavirus COVID-19 is affecting 213 countries and territories around the world and 2 international conveyances. There global trends indicate that there are currently **10,836,264** confirmed cases, **6,057,192** recoveries and **519,605** deaths from the COVID-19 Pandemic.

The top five countries that have recorded the highest number of cases globally include the United States with 2,781,085 cases, Brazil (1,453,369), Russia (661,165), India (606,907) and UK (313,483). The highest recovery rate has been reported in USA with cases 1,165,159, Brazil (916,147), Russia (428,978), India (360,378) and Chile (245,443). The countries that have recorded the highest death rates are USA (130,813), Brazil (60,713), UK (43,906), Italy (34,788) and France (29,861).

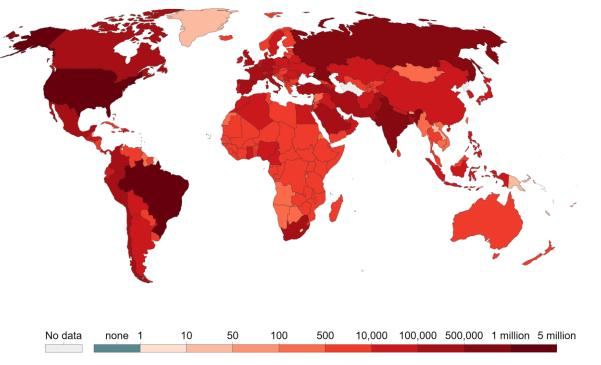
Description	Cases	%age incr. or decr. from 29/06			
Total Cases	10,836,264	5.3%			
Mild Condition	4,201,503	1.3%			
Serious or Critical	57,964	0.8%			
Recovered/Discharged	6,057,192	8.4%			
Deaths	519,605	2.8%			

Table 2: A breakdown of the Global Infection of COVID-19

Figure 1: Global Map of total confirmed COVID-19 cases

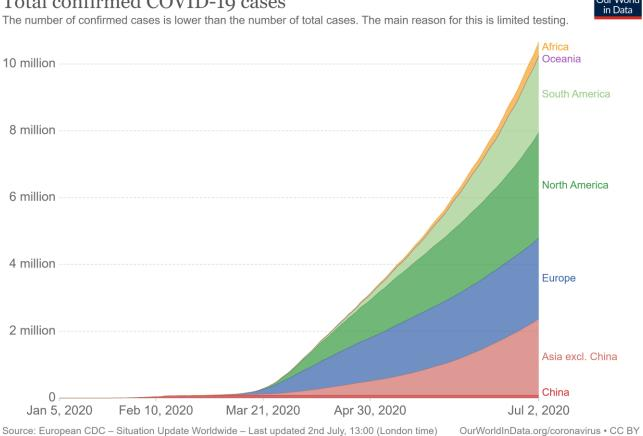
Cumulative confirmed COVID-19 cases, Jul 2, 2020 The number of confirmed cases is lower than the number of total cases. The main reason for this is limited testing.





Source: European CDC – Situation Update Worldwide – Last updated 2nd July, 13:00 (London time) OurWorldInData.org/coronavirus • CC BY

Figure 2: Total confirmed COVID-19 per region



Total confirmed COVID-19 cases

OurWorldInData.org/coronavirus • CC BY

Figure 3: Daily COVID-19 cases

