COVID 19

SITUATION REPORT 2020 Issue No. 29



JULY 13

EASTERN AFRICA STANDBY FORCE Authored by: EASF Situation Room



SUMMARY AND ANALYSIS

The rate of infection of coronavirus (COVID-19) in the EASF region has increased in the last three days' countries reporting **2,855** more cases. So far, a total of **39,398** cases have been recorded which indicates a 7.3% increase in infections since the last report. EASF region makes up 6.6% of the **600,277** total continents infections.

The most affected countries in the EASF Region are Kenya with 10,250 total cases, Sudan (10,294) and Ethiopia (7,766). The Republic of Seychelles has no case of corona virus infection.

The region has so far recorded 1,136 COVID-19 related deaths with Sudan reporting the highest number of deaths at 650, Kenya (197) cases and Ethiopia (128) cases each. This represents 2.9% mortality rate of the total reported cases.

The trend of recoveries in the region continues to rise positively sharply with 18,885 recoveries. Sudan has recorded the highest at 5,341, Djibouti (4,729) and Kenya (2,946). This represents 50.6% recovery rate of the total infected people.

Regional Trends

Table 1: Infection Cases per EASF Member State

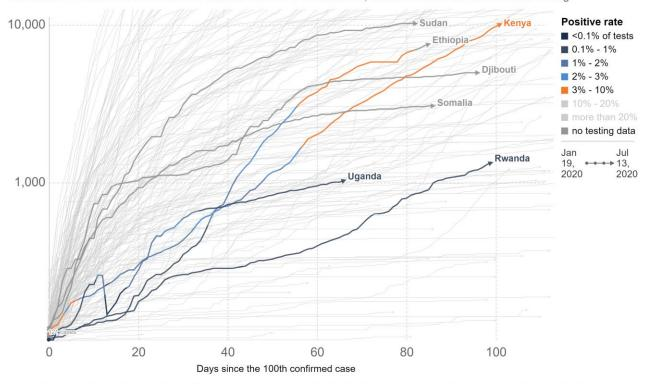
Country	Cases	New Cases	%incr.	Recoveries	Deaths
Burundi	269	78	40.1%	207	1
Comoros	317	0	0%	296	7
Djibouti	4,977	88	1.8%	4,729	56
Ethiopia	7,766	992	14.6%	2,430	128
Kenya	10,294	1,319	14.7%	2,946	197
Rwanda	1,337	143	12%	684	4
Seychelles	100	9	9.9%	11	0
Somalia	3,059	31	1%	1,264	93
Sudan	10,250	166	1.7%	5,341	650
Uganda	1,029	29	29%	977	0
TOTAL	39,398	2,855	7.3%	18,885	1,136

Trend line 1: Category 1 - Countries with more than 1000 cases

Cumulative confirmed COVID-19 cases



The number of confirmed cases is lower than the number of actual cases; the main reason for that is limited testing.

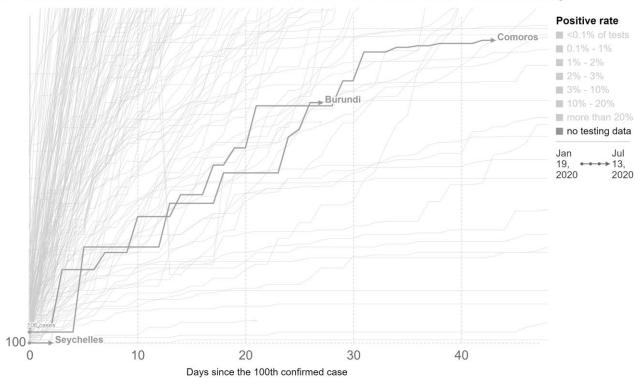


Trend line 2: Category 2 - Countries with less than 1000 cases

Cumulative confirmed COVID-19 cases



The number of confirmed cases is lower than the number of actual cases; the main reason for that is limited testing.



Global Trends

The coronavirus COVID-19 is affecting 213 countries and territories around the world and 2 international conveyances. There global trends indicate that there are currently **13,141,889** confirmed cases, **7,661,075** recoveries and **573,357** deaths from the COVID-19 Pandemic.

The top five countries that have recorded the highest number of cases globally include the United States with 3,444,757 cases, Brazil (1,867,841), India (906,617), Russia (733,699) and Peru (326,326). The highest recovery rate has been reported in USA with cases 1,535,016, Brazil (1,213,512), India (571,578), Russia (504,021) and Chile (286,556). The countries that have recorded the highest death rates are USA (137,981), Brazil (72,234), UK (44,830), Mexico (35,006) and Italy (34,967).

Table 2: A breakdown of the Global Infection of COVID- 19

Description	Cases	%age incr. or decr. From 9/07
Total Cases	13,141,889	7.5%
Mild Condition	4,848,710	7.8%
Serious or Critical	58,747	0.8%
Recovered/Discharged	7,661,075	7.7%
Deaths	573,357	3.6%

Figure 1: Global Map of total confirmed COVID-19 cases

Cumulative confirmed COVID-19 cases, Jul 13, 2020



The number of confirmed cases is lower than the number of actual cases; the main reason for that is limited testing.

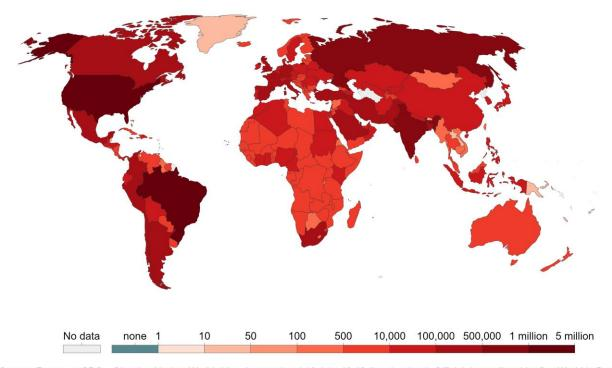


Figure 2: Daily new confirmed COVID-19 cases

Daily new confirmed COVID-19 cases



The number of confirmed cases is lower than the number of actual cases; the main reason for that is limited testing.

